



Wisconsin

Gold Club (50+ Years)

- D.L. Gasser Construction Inc.
- Payne & Dolan Inc.,
 a Walbec Group Co.
- Scott Construction Inc.
- WEM Automation

Members

- AC Business Media
- American Asphalt of Wisconsin, Inc.
- Benchmark Inc.
- Enerquip Thermal Solutions
- Flores Automation & Machine Control
- H. G. Meigs LLC
- Iverson Construction

30-Plus Club

- Antigo Construction Inc.
- Rock Road Companies, Inc.

State Advisor

Jacob Mrugacz, Rock Road Companies, Inc.

- Mathy Construction Co.
- Monarch Paving Co.
- Motion Engineering, Inc.
- MTE
- Northeast Asphalt, a Walbec Group Co.
- Northwoods Paving
- Parisi Construction Co., Inc. a Walbec Co.
- Paving Marketers

- River City Paving
- Road Widener LLC
- RMS International
- Wolf Paving Co. Inc.





THE ROAD FORWARD PARTNERS























































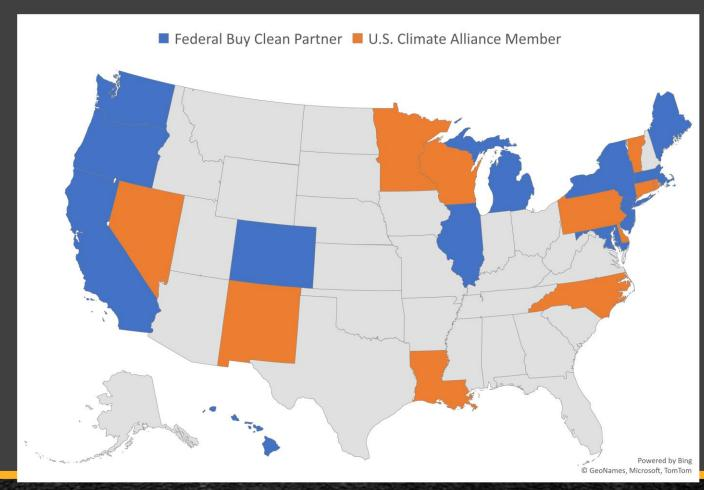






Federal Buy Clean Partnership

- 12 States
 - Support procurement of lowcarbon materials for state funded projects
- U.S. Climate Alliance
 - 10 additional states
 - Committed to significant GHG reductions in accordance with the Paris Agreement







EPA

- \$250 million to standardize EPDs and help industry develop EPDs
- \$100 million to develop "low-embodied carbon construction material labeling program"
- *** How will low-embodied carbon materials be defined???

DOT/FHWA

- \$2 billion to procure construction products and materials with "substantially lower" embodied carbon
 - Federal-aid Highways, Federal Lands, etc.
 - Differential Cost or Incentive





FEMA

- Agencies can require low carbon materials
- FEMA funds will pay the differential cost or incentive

https://www.fema.gov/sites/default/files/docume nts/fema inflation-reduction-act-implementationmemo 032023.pdf



https://www.statecollege.com/articles/local-news/fema-awards-additional-funding-for-purdue-mountain-road-repair/





EPA Interim Determination of Substantially Lower Embodied Carbon

- Best performing 20% of similar materials/products
 - If not available locally, then best performing 40%
 - If not available locally, then better than estimated industry average
 - GSA and FHWA will define these thresholds based on published EPDs
- Also, report ENERGY STAR Energy Performance Score (currently under development for asphalt plants)

https://www.epa.gov/inflation-reduction-act/inflation-reduction-act-programs-fight-climate-change-reducing-embodied



Carbon Reduction Program (IIJA/BIL)



President Biden, USDOT Announce New Guidance and \$6.4 Billion to Help States Reduce Carbon Emissions Under the Bipartisan Infrastructure Law

Thursday, April 21, 2022

Key program will fund projects that help fight climate change and save Americans money on gas

- Focus is on vehicle fuel consumption/emissions
- FHWA Guidance made "paving activities" eligible
 - Projects must use LCA to quantify carbon emissions reductions
- Enhanced pavement smoothness may also be eligible





Pilot Low Carbon Material Standard

72.6

Pilot Projects in CO, AZ, ND, and TX

GSA IRA Limits for Low Embodied Carbon Asphalt - May 16, 2023 (EPD-Reported GWPs, in kilograms of carbon dioxide equivalent per metric ton - kgCO₂e/ t) Top 20% Limit Top 40% Limit Better Than Average Limit

64.8

Same limits apply to all mix types

55.4



Low-embodied carbon projects WA MT ND OR MN MA ID WI SD WY RI MI IA PA CT NE NV CH UT IN IL NJ CO CA KS VA MO KY DE NC TN MD AZ OK AR NM SC DC GA AL MS TX LA AK PR





Industry Goals



Net Zero Production and Construction

- Operational control
- Warm Mix Asphalt

Industry Goal 1

Scope 1 Emissions

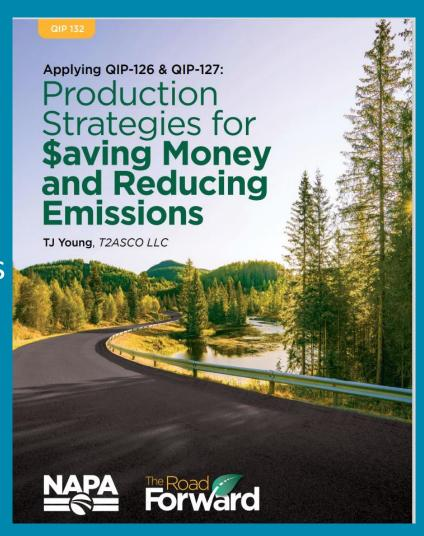
Achieve net zero carbon emissions during asphalt production and construction by 2050.





Net Zero Production and Construction


- Hot oil heater & insulation efficiency
- Drying efficiency
- Stockpile moisture
- Target drying fuel consumption expectations





Net Zero Production and Construction

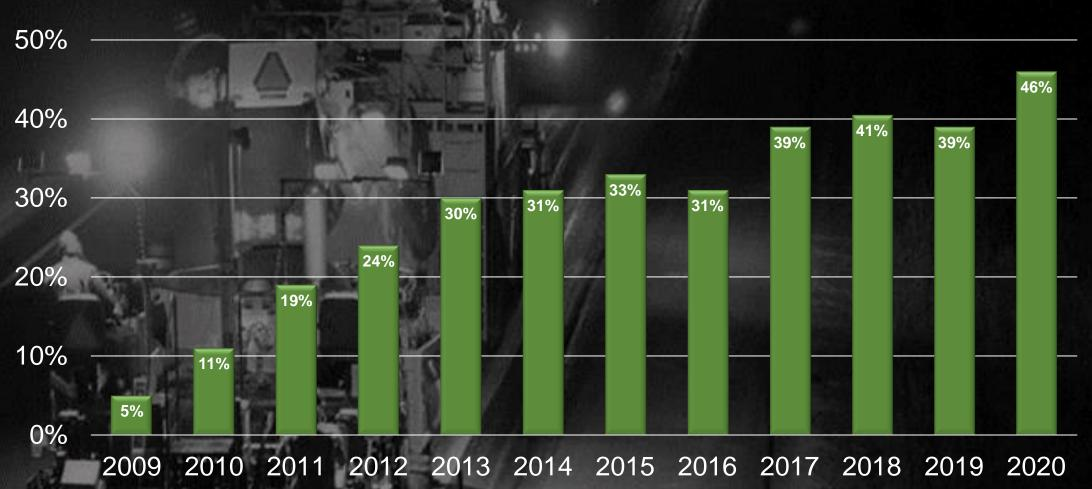
- Planning
- Scheduling
- Management/Execution
- Includes a tactical checklist





Warm Mix Asphalt (WMA) Technologies

Percentage of Total Asphalt Production in the U.S.



Pavement Quality, Durability, and Use

- Alternative construction scheduling
- Perpetual pavements
- Rolling resistance
- Contract incentives for improved quality and improved vehicle fuel economy

Industry Goal 2

Downstream Scope 3 Emissions

Partner with customers to reduce emissions through pavement quality, durability, longevity, and efficiency standards by 2050



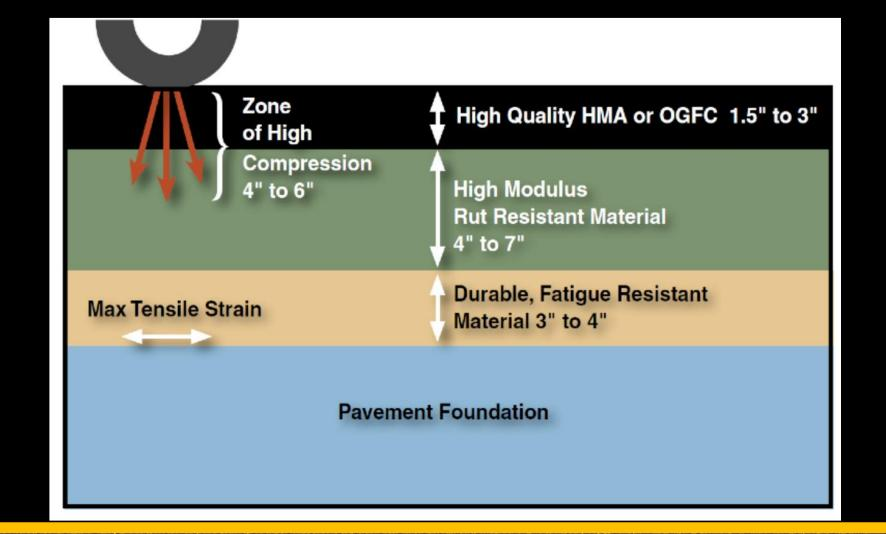


I suppose it is tempting, if the only tool you have is a hammer, to treat everything as if it were a nail.





Abraham Maslow





Perpetual Pavement Structure





October 28-30, 2024 Louisville

Net Zero Materials Supply Chain

- More recycled material
- Balanced Mix Design
- New technology and materials

"We are America's No. 1 most recycled product,"

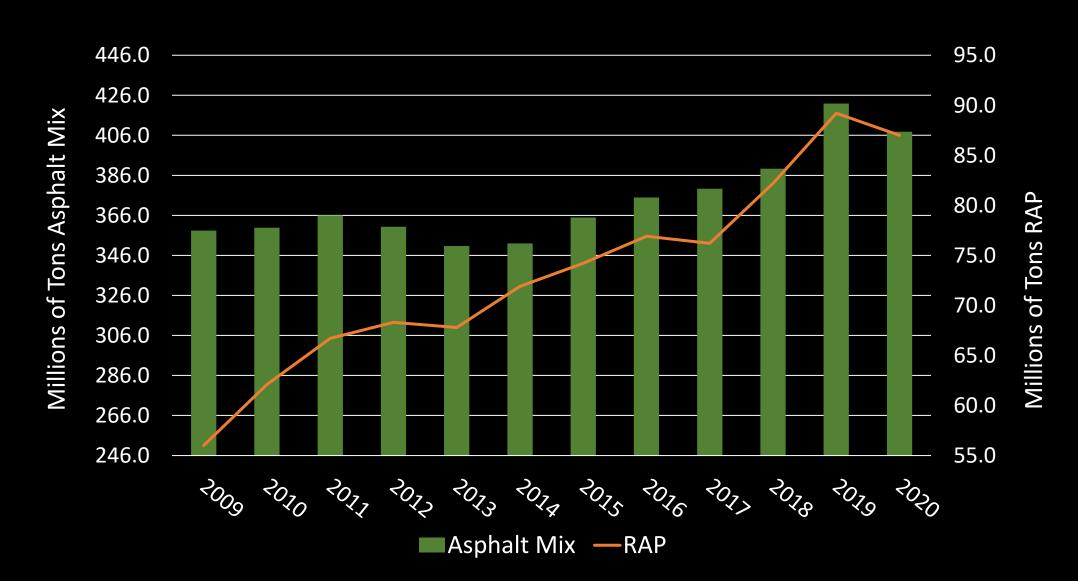
NAPA's Jay Hansen told *The New York Times*.





Asphalt Mix and RAP Tonnage

Total Production and Use in the U.S.





PRIORITIZING RAP SAVES ROAD OWNERS MONEY, **REDUCES EMISSIONS, AND IMPROVES PERFORMANCE**

How to capture the highest value from infrastructure investments

Introduction

Reclaimed asphalt pavement (RAP) is a valuable material sourced from processes like milling or the removal of asphalt pavements. By detailing the economic, environmental, and performance advantages of RAP, this paper illustrates both the importance of giving priority to RAP utilization in new asphalt mixture production and why using RAP in aggregate replacement and shoulder construction provides a lower return on investment to the road owner.

Cost-Efficiency through Aggregate and Asphalt Binder Replacement

The incorporation of RAP in asphalt mixture production yields substantial cost savings. The aggregate and asphalt binder within RAP can efficiently replace virgin materials, resulting in reduced financial and environmental burdens associated with acquiring these natural resources.

Compared side by side, the savings achieved using one ton of RAP in a common asphalt surface mixture against the use of RAP as shoulder gravel are overwhelming.

Table 1: Costs of Virgin Materials (NAPA)

Material		% of	Cost/Ton	
	Haterial	Market	2021	
ě	Unmodified	90	\$490.65	
# B	Modified	10	\$614.01	
Asphalt Binder	Weighted Average*		\$519.45	
	Crushed Stone	90	\$11.79	
Aggregate	Sand and Gravel	10	\$8.98	
	Weighted Average		\$11.51	

*The asphalt binder weighted average calculation takes into account that 37 states provide unmodified binder index pricing, while only 5 states provide both modified and unmodified binder pricing.

The comparisons demonstrate how impactful capturing the asphalt binder replacement value of RAP is when utilized in the production of asphalt mix. As shown in Table 2, road owners save three times more by using RAP. in a mix (valued at a cost equivalent to replacing both virgin aggregate and virgin asphalt binder in a new asphalt mixture) compared to using it as aggregate alone.

Table 2: Cost Savings of One Ton of RAP, Based on Use (Williams et al, 2023)

Material	% Agg.	% AC	Aggregate Cost Savings, \$/Ton	Asphalt Binder Cost Savings, \$/Ton	Total Cost Savings, \$/Ton
RAP in Asphalt Mix	95	5	\$10.93	\$25.97	\$36.90
RAP in Aggregate	100	0	\$11.79	\$0	\$11.79

Sustainable Resource Management and Environmental Advantages

Utilizing RAP in new asphalt mixture production plays a unique role in conserving precious natural resources. By reducing the demand for new aggregates and virgin asphalt binders, using RAP significantly extends the lifespan of valuable resources, aligning with sustainability practices and policies, as well as global initiatives that champion environmentally responsible construction methods.

Integrating RAP into asphalt mixtures yields substantial environmental advantages, RAP use can conservatively lead to a 15% reduction in upstream energy requirements for asphalt production, accompanied by a notable 10-20% decrease in greenhouse gas emissions. These reductions are attributed to the decreased need for producing raw materials (aggregates and asphalt binder), as well as reduced raw material transportation to the asphalt plant.

Simple Mix from a Typical Plant

• 95% aggregate

•5% asphalt binder

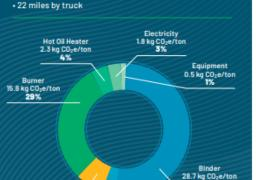
Transport (A2)

Transportation 3.8 kg CO₂e/ton

7%

• 289,000 Btu/ton - 3.3 kWh/ton - Average grid

· Burner fuel - Natural Gas



Total = 54.7 kg CO₂e/ton Figure 1: Levers to Reduce Emissions at a Typical Mix Plant (NAPA)

Aggregates 1.7 kg CO2e/ton

3%

Figure 1 demonstrates that processing the asphalt binder component accounts for 53% of emissions, though it represents just 5% of the mix. Meanwhile. the emissions associated with the aggregate account for just 3% of emissions, while representing 95% of the mix. By using RAP as a substitute for asphalt binder and aggregate (saving 28.7 kg emissions), as opposed to only aggregate (saving just 1.7 kg emissions), road owners save 16 times more upstream emissions associated with virgin material procurement.

Enhanced Pavement Performance

Incorporating RAP into asphalt mixtures does not lead to a degradation in quality. With an engineered mix design and stringent RAP quality control, the performance of asphalt mixtures can be elevated through RAP incorporation in new asphalt mixes. When executed correctly, asphalt mixtures with RAP can match or even surpass the performance of asphalt mixes composed solely of virgin materials (West et al, 2011), resulting in longer-lasting pavements, minimizing maintenance needs and repairs, and generating long-term cost efficiencies.

Conclusion

Given the substantial cost savings, sustainable resource management, environmental gains, and performance enhancements, road owners would be wise to prioritize use of RAP in new asphalt mixture production. Rigorous quality assurance and adept mix design practices are pivotal in maximizing these advantages. By prioritizing the use of RAP, the asphalt pavement industry can reduce costs for road owners and reduce emissions for communities, while enhancing pavement performance for roadway usersenabling road owners to improve the sustainability of their asphalt pavements.



West, R., et al. Use of Data from Specific Pavement Studies Experiment 5 in the Long-Term Pavement Performance Program to Compare Virgin and Recycled Asphalt Pavements, Transportation Research Record: Journal of the Transportation Research Board, January 2011.

Williams, B.A., J.R. Willis, & J. Shacat. (2022). Annual Asphalt Povement Industry Survey on Recycled Materials and Warm-Mix Asphalt Usage: 2021, 12th Annual Survey (IS 138), National Asphalt Pavement Association, Greenbelt, Maryland, DOI:10.13140/RG.2.2.23149.26081

BMD Approaches

A. Volumetric Design with Performance Verification

Volumetric mix design + performance testing at OBC

B. Volumetric Design with Performance Optimization

Volumetric mix design + performance testing to adjust OBC

C. Performance-Modified Volumetric Design

Performance testing to optimize mix components and proportions + volumetric verification


D. Performance Design

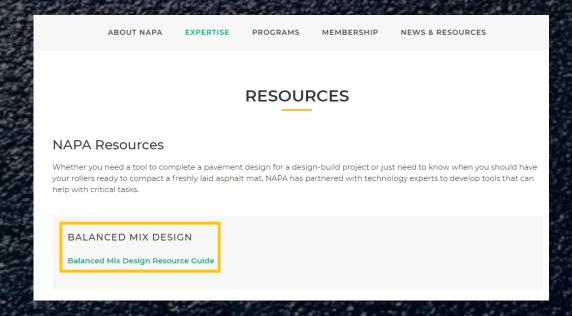
Performance testing to optimize mix components and proportions

BMD Approaches

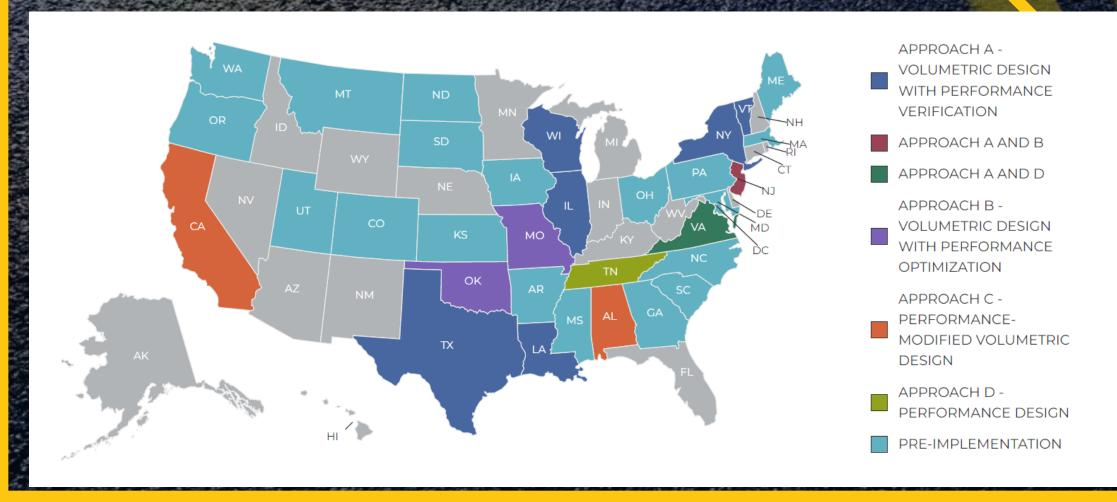
Approach $A \rightarrow B \rightarrow C \rightarrow D$

- Degree of strictness on meeting volumetric criteria
- Potential for innovation in meeting performance criteria





BMD Approaches



Challenges in Design & Production

Educate owners and producers on the use and acceptance of BMD



BMD Agency Business Case

BMD Industry Business Case

https://www.asphaltpavement.org/expertise/engineering/resources/bmd-resource-guide



WHAT IS BALANCED MIXTURE DESIGN?

A critical dipe is intheway for painting equilibility performance logicities with relative about 1, he against 1 and 1, a

Billistock Mulau Doğo con lak oraş if Sur min reprodukt. On aygurud, Mehmilli Dagy milli reprodukt. On aygurud, Mehmilli Dagy milli sariq halifardi. Administration berindi. Dagy milli sariq halifardi. Tariq halifardi. Administration berindi. Dagy milli Mulama diagy, but awalatic milli so performation of minusi diagy, but awalatic milli so performation of minusi halifardi. Dag et alection of a feet force context, seating a million service, seating a million service. seating a million of a feet force context when seating a million of a feet force context when seating million of a feet force context when services angul, then context to provide a ground, selveration angul, their context for a feet or seating performance and the services and the services and the services. approach. Performence Cusign, Ultims performance tealing to implove the deeps for porturnance, minimary the use of the inaddroved design implaments. Nationaldes usage of the Performance Design approach is the ultimate goal as 6 majoration the inecodion set of state pointed for both the personant near and capital produces.

BUSINESS OPPORTUNITIES

BAD implementation efforts are origining in several state and the disagn approach will be increasingly used by owner agencies.

For arghalt producers, IBMD offers agnificent busin

- Ability to Optionize Mixee: Thirt) inkeys for the optimization of mass in series of cost allactive makes into itself, applied blocker, approprie, recycled methods options, and and parkermans. Without involving the steep podermans of mass, discovers on material as well findly be made based on assumptions, appearance (which may not hold true), have material cook, or
- 2. Reduce Risk: Understanding the unforqued gentimearury produce whenced me portram salidatily (a., reduced aground or the to prevail and partitionages assues that may also during pendudan information and peed construction in single terms, boxeding from performance between diese performance testing can help is



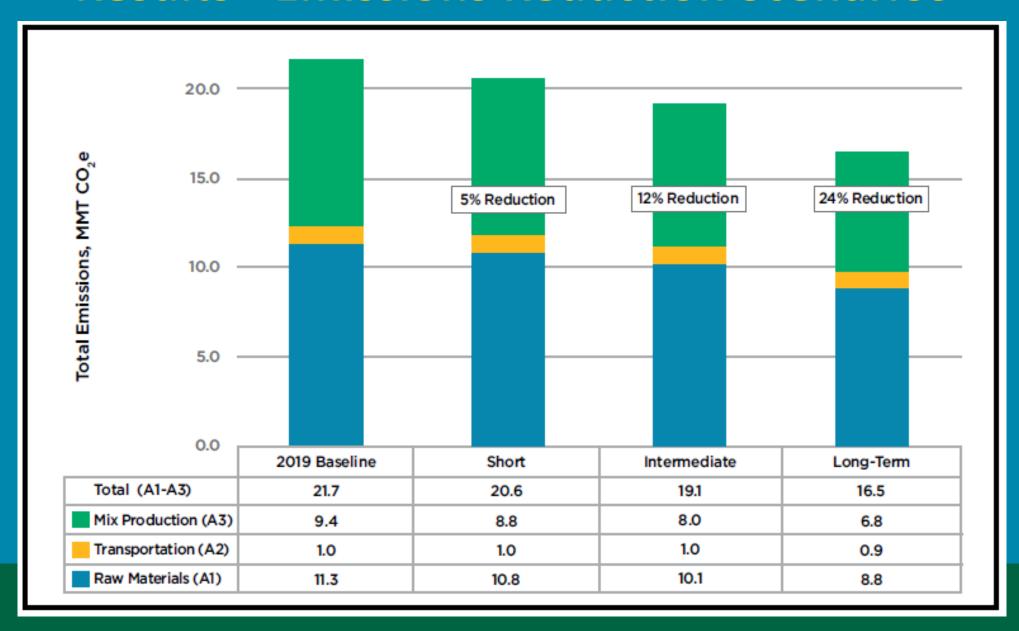
BMD Implementation Working Group

- Coming soon!
- Evaluate research, standards, and frameworks to help owners make informed decisions related to BMD implementation.
- NAPA will lead the effort.
- FHWA to support state agency and academic travel.
- Applications open soon!

Emissions Reduction Scenarios

Parameter	2019 Baseline	Short-Term	Intermediate	Long-Term
RAP Content	21%	25%	30%	40%
Natural Gas Consumption as Percentage of Fuel Combusted	69%	72%	75%	90%
Aggregate Moisture Content Reduction	N/A	0.25%	0.50%	1.0%
Asphalt Mix Production Temperature Reduction	N/A	10 °F	25°F	40 °F
Reduction in Electricity Consumption Intensity	3.32 kWh/ton	5%	10%	20%

Results - Emissions Reduction Scenarios



Hey NAPA!

What are some of the current barriers for contractors implementing BMD?

My Chats Public Chats 🗵 Users Documents Chats Logout







The implementation of Balanced Mix Design (BMD) during the design phase of asphalt production could face several barriers:

- Knowledge and Expertise: Understanding the BMD approach and how to conduct performance tests requires specific knowledge and expertise. Not all asphalt producers may have the necessary training or experience to effectively implement BMD.
- 2. **Resource Requirements**: Implementing BMD often requires additional resources, including new equipment for performance testing and potentially more personnel to conduct these tests. These resources may not be readily available.

New chat

Ask any asphalt pavement question.



© XBE. All rights reserved. Use 'Hey NAPA' at your own risk; no warranties given. Use constitutes acceptance of terms.



What's it going to take to...



https://www.asphaltpavement.org/expertise/engineering/resources/bmd-resource-guide

