CITY OF MILWAUKEE HIGH IMPACT PAVING PROGRAM (HIPP)

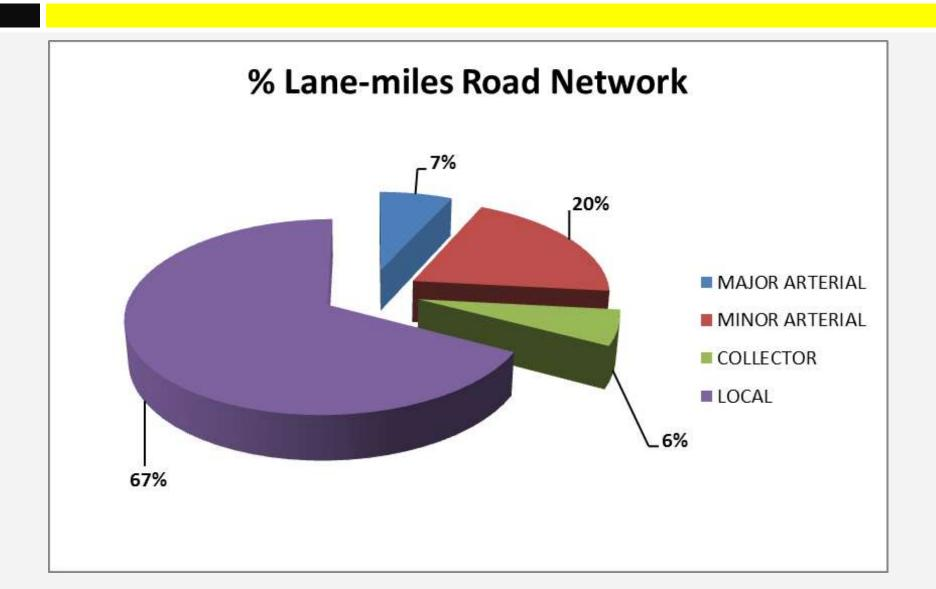
WAPA CONFERENCE 2016

Ghassan Korban, P.E. Commissioner, Department of Public Works City of Milwaukee

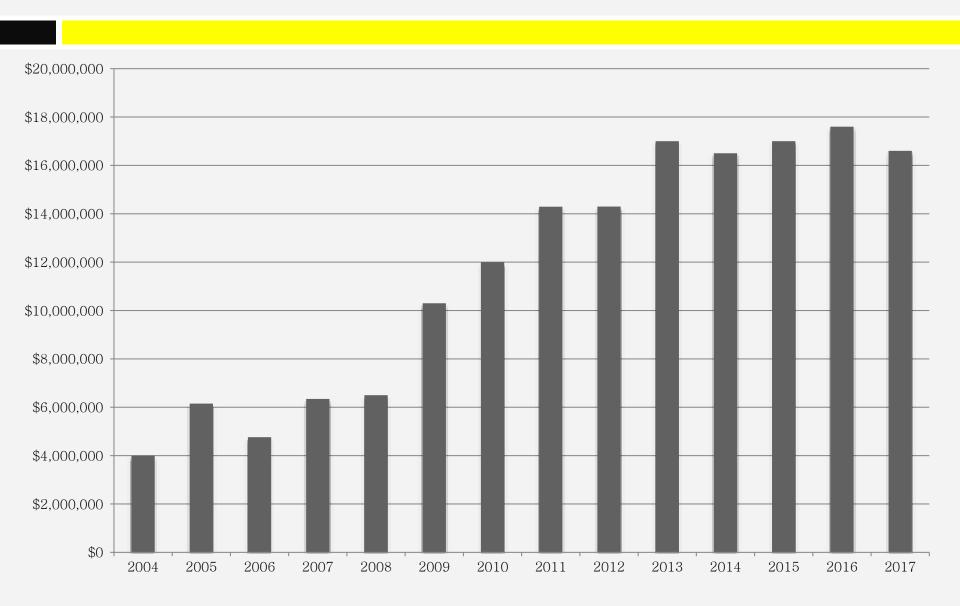
Miles of Roadways

Within City limits
City/County/State
1,687 miles
1,270 miles (City Maintained)

City Maintained Streets



Local Street Budget



Creation of HIPP in 2012

- Current approach was not producing satisfactory results
- □ \$1M reallocation from local street paving program in 2013 budget
- □ Pilot maintenance program


HIPP - Approach

- □ Mill 2+ inches and place 2+ inches of Asphalt
- Minimal or no Engineering/Soft Costs
- □ Limit work to 2–3 days per location
- □ Engage BIDs or Associations
- □ Document pre-existing conditions
- □ Improve Lane configurations
 - Add bicycle lanes
 - Reduce lane width or number
 - Improve Safety features


HIPP - Selection Criteria

- □ Focus on high volume Arterials
- □ Fair condition pavement
- □ Sub-base is in a average condition
- □ Sidewalk and curb & gutter also is in average or good condition

HIPP - Sample candidates



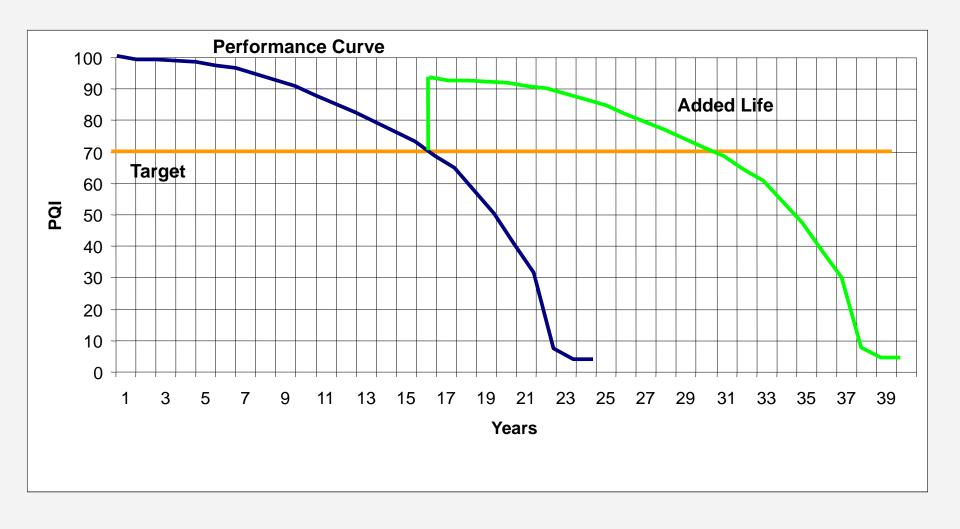
E. Michigan St



E. Kilbourn Ave

Milwaukee

Basis for Approach





Oakland Ave







HIPP became a Brand

- HIPP has become popular!
- □ Mayor Tom Barrett a supporter and advocate:
 - "Extreme Make-Over, the Milwaukee Edition"
- □ Council members very supportive…. the "Hip" Program
- □ Started with downtown streets in 2013, Now citywide program!
- Businesses and residents are satisfied:
 - Improved conditions
 - Quality ride
 - Efficient process

Goals Met and Program Grew

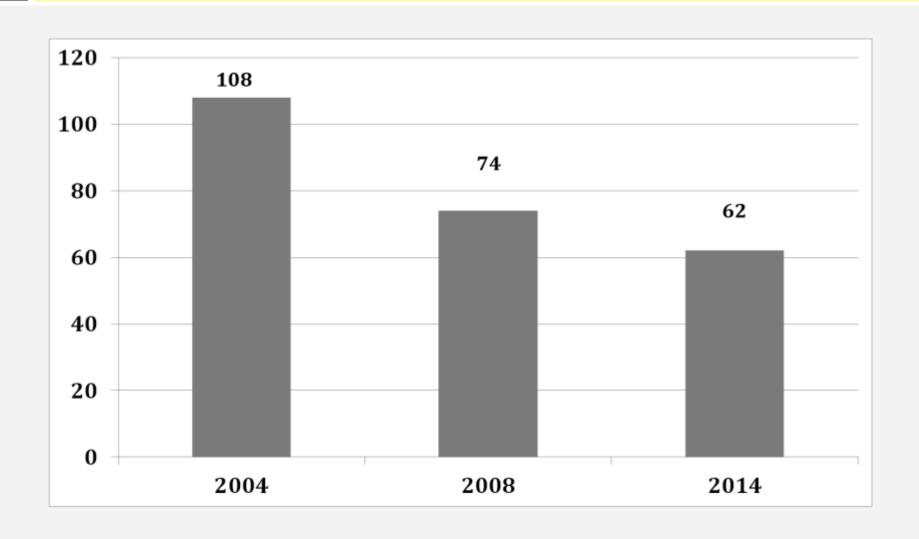
- □ 2013: \$1 million for 3.6 miles
- □ 2014: \$3 million for 9 miles
- □ 2015: \$7 million for 22 miles
- □ 2016: \$8 million for 28 miles, included some residential streets. (Favorable bids)
- □ 2017: \$8 million (ADA Consideration)

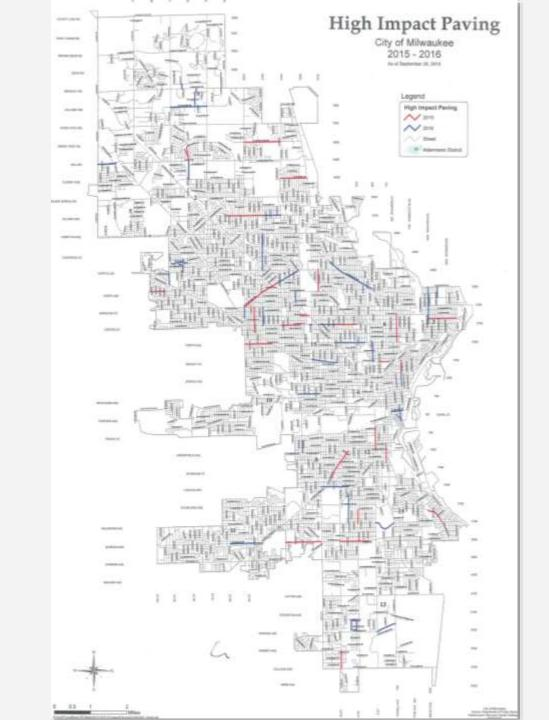
Average 3 miles plus per \$1 million

Results: 64 Miles of Improved Pavement Under HIPP


	Good PQI >7	Fair >4.5, <7	Poor
2013	592	506	176
2014	595	503	
2015	617	481	
2016	645	453	

Results: Improved Replacement Cycle







Brady Street




Roosevelt Drive



Farwell Avenue




Prospect Avenue




Lisbon Avenue



4th Street




Jefferson Street







Added Safety Features







QUESTIONS!