# **WisDOT Update Barry Paye, PE Chief Materials & Pavements Engineer** Wisconsin DOT WAPA Conference Pewaukee, WI **December 4, 2019**



# Topics

- Asphalt Binder Testing
- Updates to Specifications for 2020
- Cold Weather Paving
- Cold In-Place Recycling
- Longitudinal Joint Construction
- Longitudinal Joint Density
- PWL Summary
- Wisconsin Research.

## **Asphalt Binder Testing**



3

## **Asphalt Binder Content Testing**

- Required starting with the December 2018 Letting
- Pay Credits based on QV testing:
  - 0.4 to 0.5% below mix design target
    - 75% pay
  - More than 0.5% below mix design target
    - remove and replace or 50% pay if allowed to remain in place

## **Asphalt Binder Content Testing**

 QV testing results for 2019 877 QV tests in 2019 • 27 Noncompliant QV tests (AV, VMA and/or AC) • 7 of 27 had low binder content - 0.8% • 4 of the 27 were AC only 2 were confirmed by BTS to be -0.4% below JMF • 3 of the 27 were AC and VMA or AV 1 was confirmed by BTS to be -0.4% below JMF

## **2020 Specification Updates**

- Tack Coats
- 4.75mm Mixes
- Interlayer Mixes
- Nuclear Density Testing
- Cold Weather Paving
- QMP Updates

## **Tack Coat**

### Nonconforming tack defined

- Tack coat tracked offsite or to other areas of the construction site
- Excess tack coat accumulation in puddles
- Areas with insufficient residual asphalt content.
- Only allow h-type emulsions
  SS-1h, CSS-1h, QS-1h, CQS-1h
- Allow up to 72 hours between tacking and paving on closed lanes



# No. 6 (4.75-mm) HMA via ASP-6

- Gradation and agg quality added to SS 460
  - VMA is a range (16.0 17.5)
- Min-max thickness: 0.75 1.25 inches
- Density
  - Upper layers: 450.3.2.6.2 \*NEW\* roller pattern by growth curve
  - Lower layers: 450.3.2.6.3 ordinary compaction
- Uses
  - Upper layer at design speeds of 45 mph or lower
  - Lower layer or wedging/leveling layer

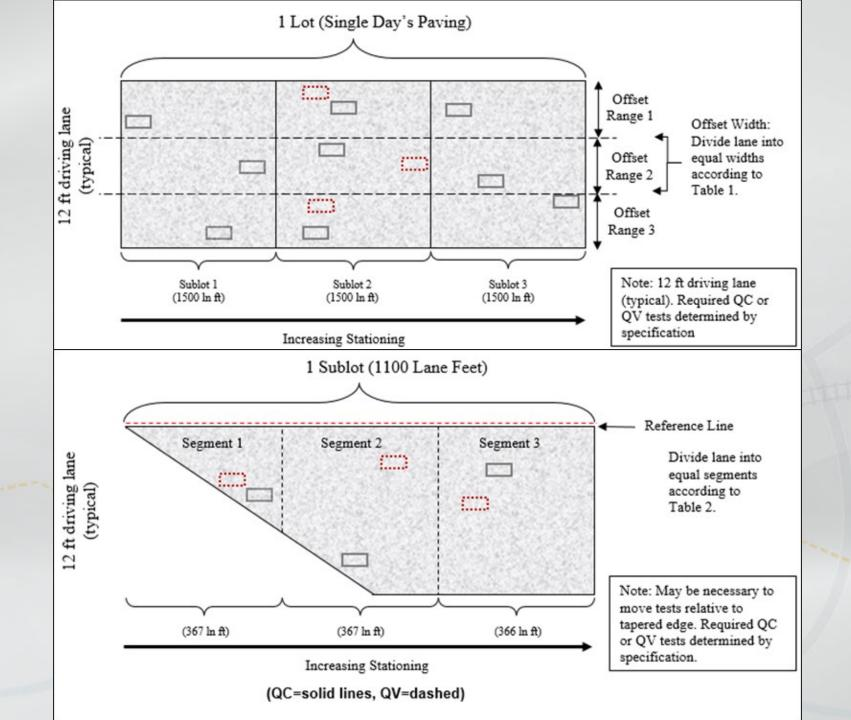
## **Interlayer STSP**

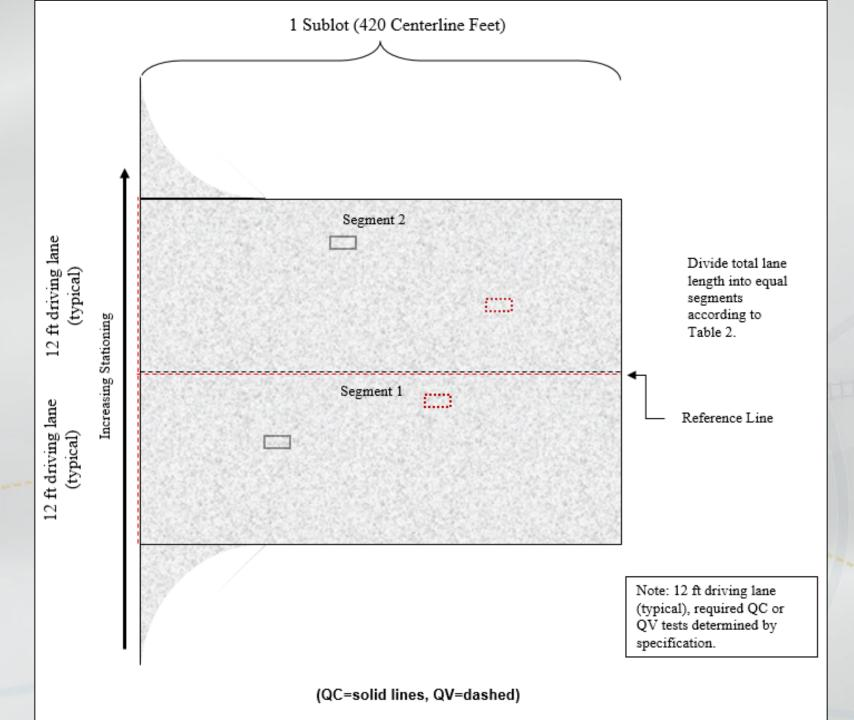
• 1.0 inch thick, low void, highly elastic mix

- Mitigate amount and severity of reflective cracking for HMA overlays on PCC
- Performance Testing
  - Flexural Beam Fatigue for mix design acceptance
  - HWT and IDEAL-CT for information
- Density
  - Roller pattern by growth curve with additional cores for information
- Base Patching using plunge milling at spalled joints & transverse cracks

## **CMM 8-15 Nuclear Density Testing**

- Random locations for <u>BOTH</u> longitudinal and transverse offset
- Specify linear sublot system for all projects
  - Nominal tonnage system eliminated
  - Sublot layout and testing frequency based on:
    - Single paved lane length
    - Multiple lanes within a contiguous area
  - Example layouts for mainline, roundabouts, and intersections
- Round pcf, and % density to nearest 0.1
- Testing times:
  - Project testing (All HMA, soils, and base): 1-min
  - Ref site and gauge comparison (CMM 8-15.7 & 8-15.8): 4-min





## **CMM 8-36 QMP - HMA**

- Gmm, Gmb, and Compaction testing procedures updated to WisDOT-Modified AASHTO
- Ignition Oven:
  - WisDOT will use Ignition Oven for AC% testing unless otherwise stated
  - Individually-packaged samples required for all ignition oven correction factors
  - New requirement for correction factor sample labeling
    - Now includes reason for submittal (new deign, annual reverification, other)

## **Cold Weather Paving**



# **Cold Weather Paving**

- Communication, Communication, Communication
- Short term, daily
  - Identify normal, cold weather or no paving
- Long term
  - Identify possible paving days on long range forecast
  - Identify critical paving needing completion
  - Identify paving that could be pushed to next season
  - Prioritize all paving
  - Stage work accordingly!

## **CIR - Cold In-place Recycling**

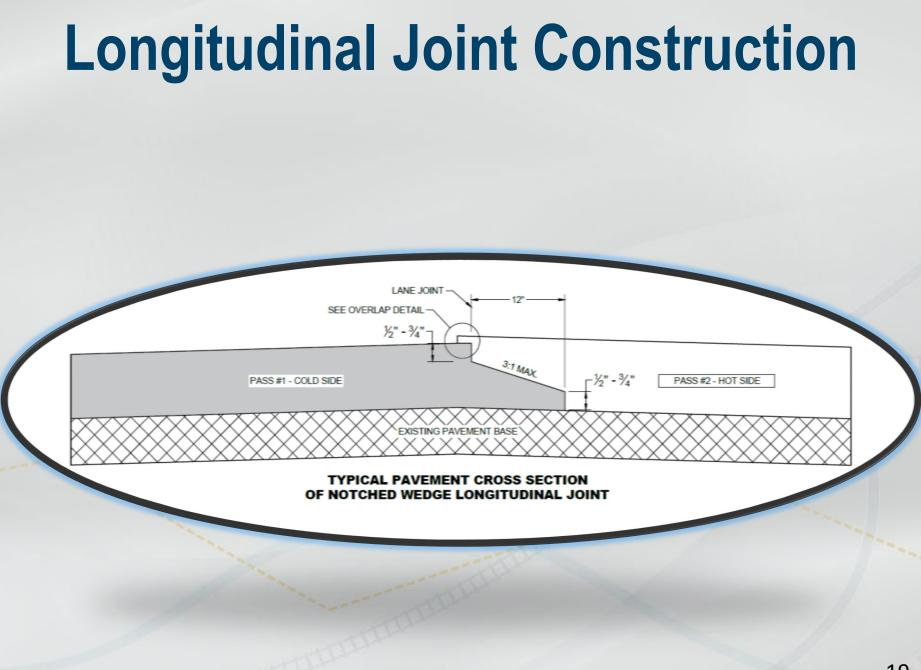


# **CIR - Cold In-place Recycling**

- STSP Updates for May 2020 Lets
  - Targets 2.0% +/- 0.30% foamed asphalt
  - Targets 2.0% +/- 0.30% mix water
  - Mix design still required
    - Informational purposes
    - Region may request test strip @ mix design targets
  - Supporting SPV's aligned to make bidding easier

### **CIR- Cold In-place Recycling**





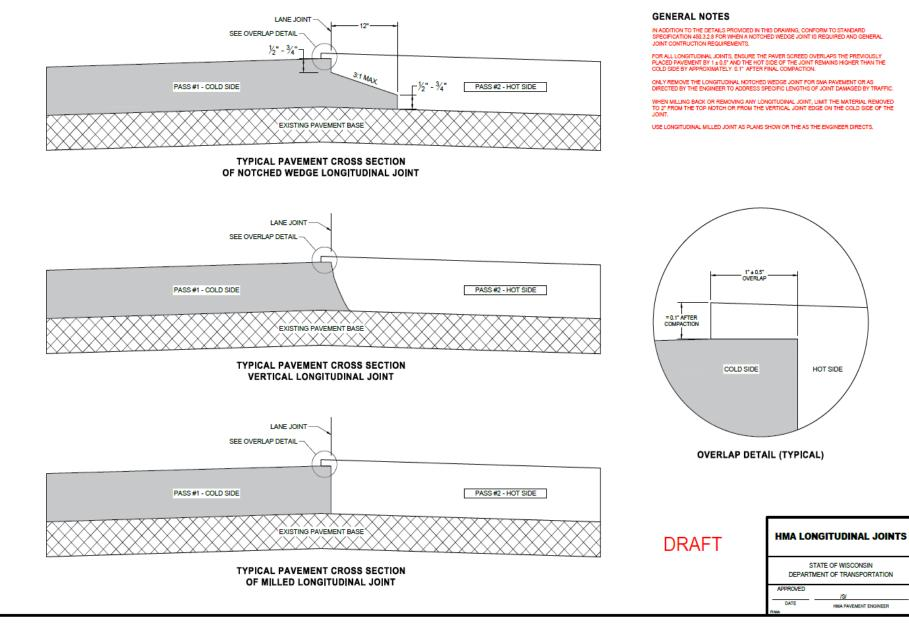
## **Longitudinal Joint Construction**

- SDD 13C19 updated to include all joint types
- Notched wedge joint required for all HMA layers ≥ 1.75 inches
  - Only milled out for SMA or as directed by the engineer to address specific lengths of damaged joint
  - State-wide special provision available for wedge removal
- Discontinue specifying joint heaters
- Include Longitudinal Joint Density SPV on all PWL projects
  - Non-PWL projects will require joint density measurements for information in 2021 spec

### Implementation of New Longitudinal Joint Construction

- Feb 2020 PSE (starting with May 2020 Letting)
  - Notched wedge joint used on all mainline HMA layers ≥ 1.75"
  - Wedge only milled out for SMA and when joint is damaged by traffic as directed by the engineer
    - Statewide STSP 204-045 used for wedge removal (rarely)
  - LJD STSP included on all PWL projects
  - Discontinue use of joint heater STSP
- Aug 2020 PSE (starting with Dec 2020 Letting)
  - Begin collecting joint density for information on Dec 1 letting
  - 2021 Standard Spec will be edited to require collection of joint density data on all projects that don't include the LJD SPV

#### SDD 13C19 HMA Longitudinal Joints



6

8


.

**3C19** 

ς-

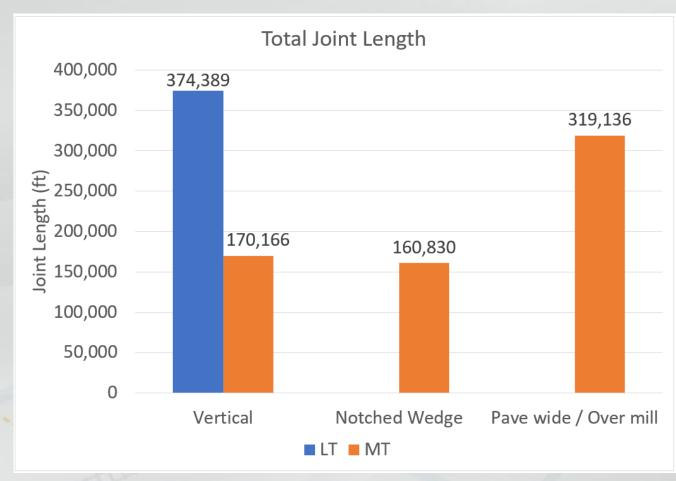
SDD

# **Longitudinal Joint Density**



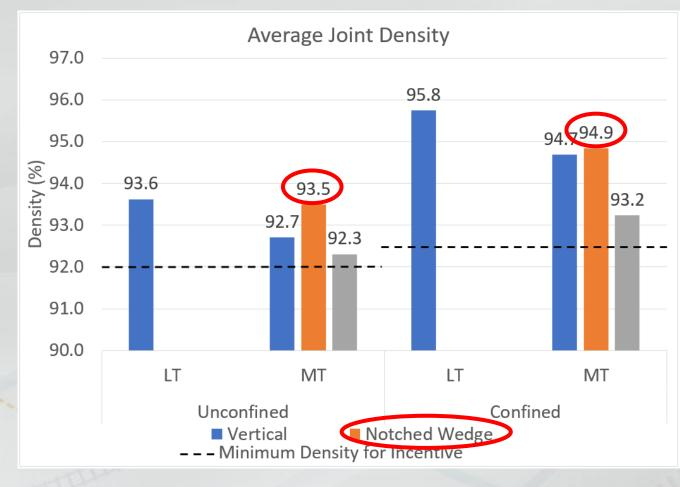
### 2018 Longitudinal Joint Density SPV Project Results

7 projects
2 LT projects
5 MT projects
Over 1.1 million feet (211 miles) of longitudinal joint tested



### 2018 Longitudinal Joint Density SPV Project Results (con't)

 Notched Wedge Improved confined and unconfined densities Increased safety for traveling public



### 2019 Longitudinal Joint Density SPV Projects

### 11 projects

- 2 LT projects
- 6 MT projects
- 3 HT projects

SW	SE	NE	NC	NW
USH 018	IH 41	STH 042	STH 153	USH 063
USH 012		USH 010		
STH 082		USH 151		
IH 90		STH 021		

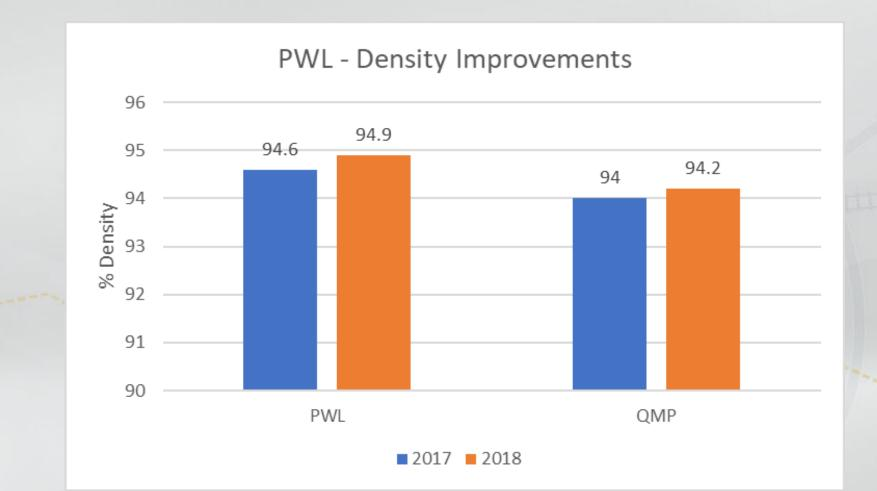
### **PWL - Percent Within Limits**

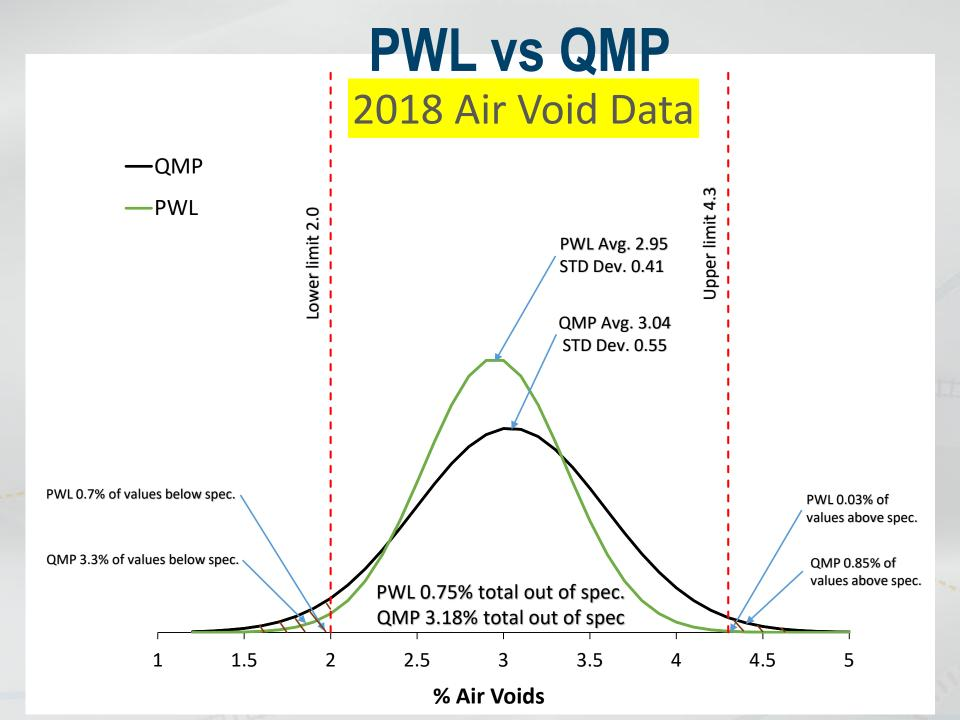
	2016	2017	2018	2019
Number of PWL Contracts	3	19	25	35
Tons	91,000	811,000	701,000	1,422,500 ~55% of program

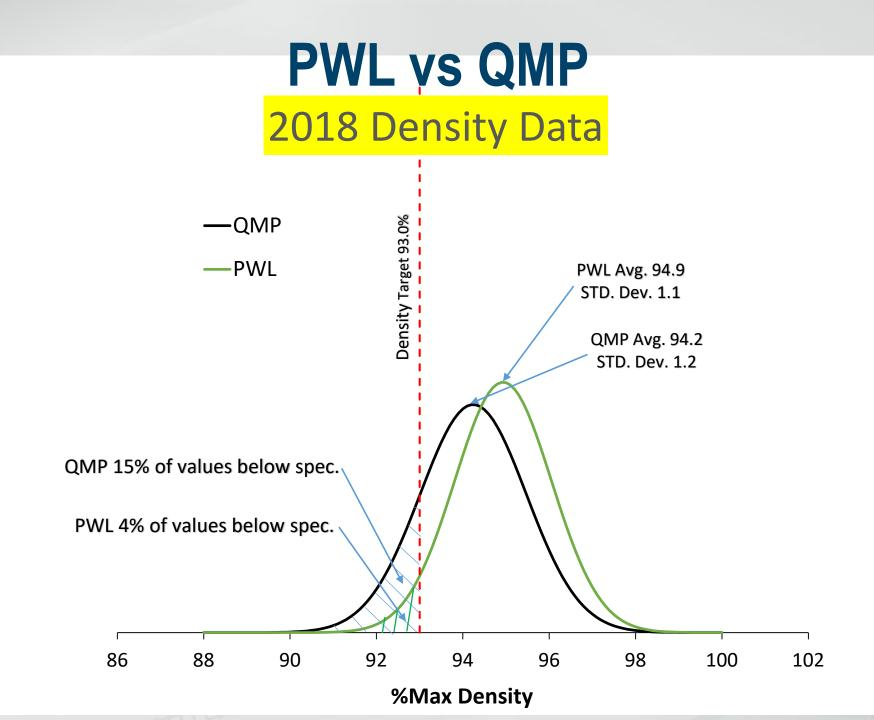
## **PWL – Program Improvements**

		Density		Air Voids	
		2017	2018	2017	2018
PWL	Mean	94.6	94.9	3.0	3.0
	SD	1.1	1.1	0.5	0.4
QMP	Mean	94.0	94.2	3.1	3.0
	SD	1.5	1.2	0.5	0.6

### **PWL – Density Improvements**







## 2016 – 2019 PWL Projects Completed



32

### Research

### NRRA - National Road Research Alliance




• WHRP - Wisconsin

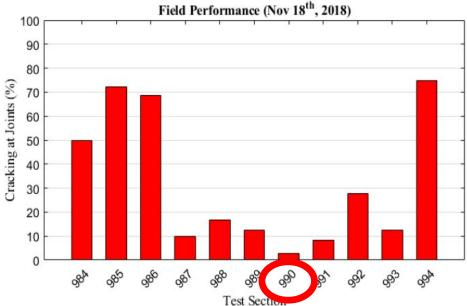
#### NRRA – Flex Team – dot.state.mn.us/mnroad/nrra/

📶 NRRA Flexible Team Page 🛛 🗙 📑	nn.us/mnroad/nrra/structure-teams/flexible/index.html		✓ ♂ Search	▶ ☆ 戀 🤇
File Edit View Favorites Tools				
👍 회 DTSD Administrative - Res 🧕	🛿 Milwaukee-Sullivan, WI 🚽 Editorial Manager® 🧧 Employee-facing registry 🦉 AMRL	- The AASHTO Mat 🚾 Host-On-Demand Mainfr 🤌 State of Wisconsin 🕨 Suggested	Sites 🔻 🗿 Report: British police 👻 🍌 dotnet Home Page 🗿 httpwiscons	ndot gov-d 💃 dotnet Home Page (2)
	Road Research			
	MnROAD Home NRRA NCAT Partnership Research Topics Sev	arch Reports Contacts		
			Quick Links	
	Flexible Team			
	The flexible team is comprised of technical experts in the		Our Partners	
	area of new and rehabilitation of asphalt roadways. Activities include prioritization of short and long term research, development of long term research test sections at	Team Meetings Team meetings happen the <b>first Wednesday of every month, 10-</b> <b>11 a.m.</b> (unless the chair reschedules). The link below will work for all the meetings, even if they are rescheduled.	Structure and Teams	
	MnROAD and providing input to the technology transfer		Meetings	
	team on what should be marketed.	Join online meeting		
		There is no conference call bridge for these meetings. Please use	Newsletter	
		the audio and microphone through your computer. If that doesn't work, please access the meeting through the smartphone app.	Descent Days Off	
			Research Pays Off	
			Join NRRA	
	NRRA Flexible Team Efforts		NRRA Pavement Workshop	
	2017 Synthesis			
	<ul> <li>Longitudinal Joint Construction Performance - Complete</li> <li><u>Tack Coats</u> - Complete</li> </ul>		Members	
			<u>Member List</u>	
	2017 Projects		Email the team	
	<ul> <li>Developing Best Practices for Rehabilitation of Concrete with to Density and Reflective Cracking</li> </ul>	General Questions		
	Cold Central Plant Recycling (CCPR)		Daniel Oesch - Chair Missouri DOT	
			daniel.oesch@modot.mo.gov	
	2019 Synthesis  • Mix Rejuvenator Synthesis (Phase I)  2019 Projects  • Mix Rejuvenator Test Sections (Phase II)			
			Team Pages	
			Executive Committee	
			Executive Committee	
	<ul> <li>An Innovative Practical Approach to Assessing Bitumen Com Specification</li> </ul>	patibility as a Means of Material	Flexible	
	<u>specification</u>			
	HMA Performance Testing (doc)		Rigid	
🕂 o 🗄 🦰 📔	들 🖉 🔼 🛐 🔂 🖬 🕄			へ 恒 (1) g:48 AM

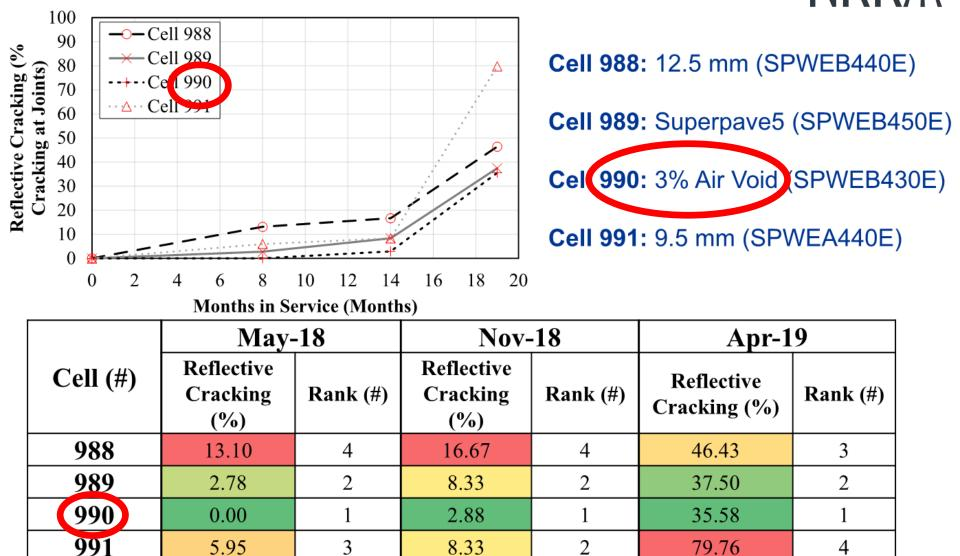
### Field Performance – Distress Survey Data

- Convert distress survey maps to digitized reflective cracking data (percent cracking at joints)
- After 1 year of placement, cells with less than 10% cracking at joints include:
  - Cell 990 (1.5", 9.5 mm (3% AV) and 2.25" HMA, 19mm)
  - Cell 991 (1.75", 9.5 mm (AASHTO M323 #8) and 2.25" HMA, 19mm)
  - Cell 987 (1.5" HMA, 9.5 mm and 2.5" HMA, 19mm)





### Field Performance





Important to continuously monitor field sections to evaluate short and long term performance.

NIYIY

### WHRP

Торіс	ID	Status
Tack Coat	0092-17-06	Complete
Moisture Sensitivity	0092-18-06	Final review
In-service Performance	0092-18-05	Final review
Rubber Asphalt	0092-19-05	Ongoing
Recycled Binder	0092-19-04	Ongoing
Balanced Mixture Design	00092-20-04	Recently started
AASHTOWare ME Inputs	0092-20-03	Recently started

