## Principles of Work Zone Safety: The Safe System Approach

1





TRAFFIC OPERATIONS & SAFETY LABORATORY

#### University of Wisconsin Engineering Professional Development Traffic Operations and Safety Laboratory

Transportation Information Center thanks its partners for their support and assistance











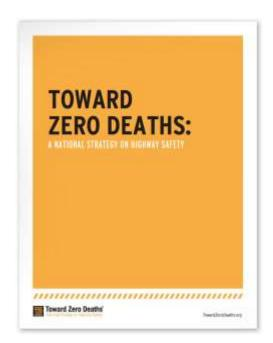
## WHAT'S IN IT FOR ME?

#### Toward Zero Deaths A National Strategy on Highway Safety (2014)

### National Goal:

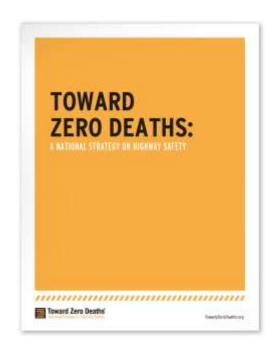
"A highway system free of fatalities through a sustained and even accelerated decline in transportation-related deaths and injuries."





#### Toward Zero Deaths: Work-Zone Elements


- "Improve speed management and enforcement in work zones to reduce the risk of work zone fatalities."
- "Improve work zone design and operations."
- "Educate drivers on safer driving practices in work zones."
- "Educate workers on safety practices."
- "Educate judges, prosecutors and law enforcement on...risks related to work zones."
- "Enact legislation...including pervasive automated speed enforcement and applications for school and work zones."



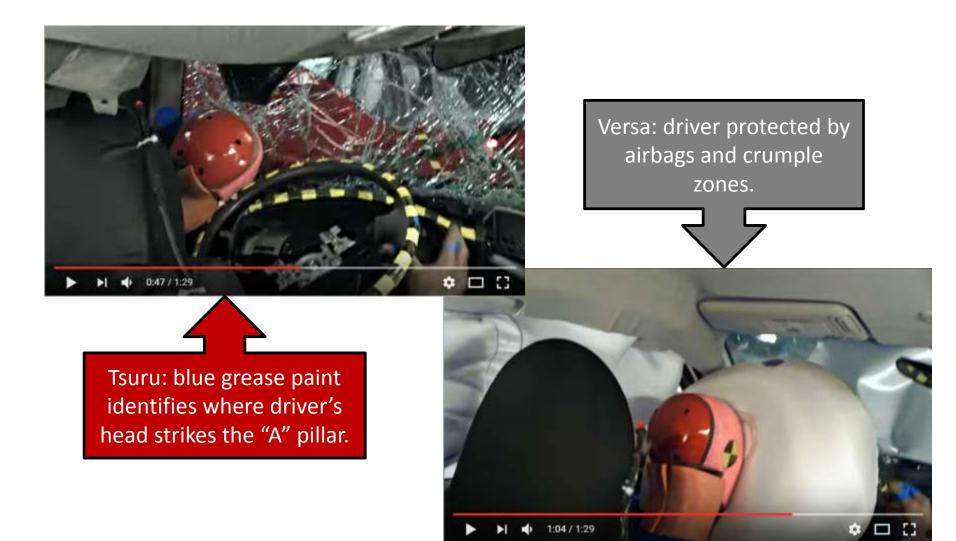




#### Design Makes a Difference: Nissan Versa vs Nissan Tsuru



#### **Performance Comparison**




#### How does this relate to work zones?



### What is a "work zone crash"?

As defined by the Model Minimum Uniform Crash Criteria (MMUCC) standards, a WZ crash:

- Is any crash that occurs in or is related to a construction, maintenance, or utility work zone, whether or not workers were actually present at the time of the crash
- Also includes any crash involving motor vehicles slowed or stopped because of a work zone, even if the first harmful event occurred before the first warning sign



http://www.mmucc.us/sites/default/files/MMUCC 4th Ed 0.pdf

### Work Zone Characteristics



#### **Competing Road Space Demands**

- Lane and shoulder closures
- Narrow lanes
- Obstacles near live lanes
- Reduced visibility

#### **Complicated Driving Environment**

- Driver comprehension / distraction
- Congestion
- Regular traffic mixing with slowmoving work vehicles



More collision risk than under ordinary conditions.



More crashes than usual per vehicle-mile traveled.





More hazards than under ordinary conditions.

#### How safe are we?



#### 2016 Olympic Medal Count



Country	Medals	Country	Medals
Australia	29	Norway	4
Canada	22	Poland	11
France	42	South Korea	21
Germany	42	Spain	17
Italy	28	Sweden	11
Japan	41	Switzerland	7
Netherlands	19	United Kingdom	67
New Zealand 18		United States	121

We're the best!

Source: NBC

#### Fatal Roadway Crashes per 100,000 People

Country	Rate	Country	Rate
Australia	6.1	Norway	4.3
Canada	6.8	Poland	11.8
France	6.4	South Korea	14.1
Germany	4.7	Spain	5.4
Italy	7.2	Sweden	3.0
Japan	5.2	Switzerland	4.3
Netherlands	3.9	United Kingdom	3.7
New Zealand	9.1	United States	11.4

Most of our peers are doing much better than us.

Source: World Health Organization

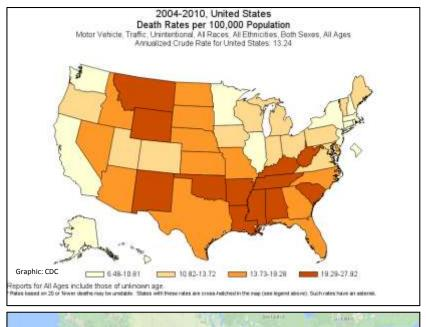
### US Highway Safety: 2015 Results

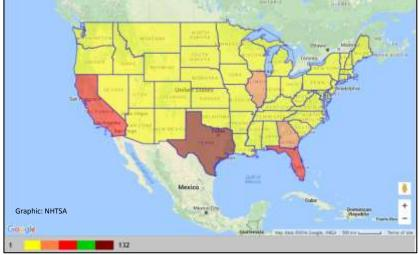
#### **Roadways in general:**

- 32,166 crashes killed 35,092 people
- 2.3 million injuries (2014)

#### Work Zones specifically:

- 642 crashes killed 700 people
- Every US state had at least one fatal crash in a work zone
- 62 fatal work zone crashes involved a child 12 or under





Source: NHTSA

### Crashes in US Work Zones

#### **Crash Severity**

- Fatalities 0.6%
- Injuries 30%
- Property Damage 69%
  - → Perhaps 50 injuries for every death.
  - → Heavy trucks overrepresented in work zone fatalities.

#### **Worker Fatalities**

- About 19 workers/year killed by traffic in US work zones.
- At least 20% of worker deaths involve flaggers.

Source: BLS/Pegula 2013

#### **Statistics**

#### • 2017

- Over 75,000 crashes
- Over 430 fatalities
- Over 2500 serious injuries
- Over 6000 crashes have been in work zone
  - 4 fatalities
  - 58 serious injuries
  - At least 8 crashes involving workers

- 2017  $\rightarrow$  City of Greenfield
  - Over 675 crashes
  - 3 fatalities
  - 16 serious injuries
  - Over 68 crashes have been in work zone

### What Goes Wrong?



## Case Example:

#### Worker Fatality in Saskatchewan

#### Facts & Circumstances

- Asphalt paving operation on flat, straight two-lane rural highway about 50 miles north of US border
- Statutory 60 km/h (35 mph) workers-present work zone limit
- Ashley Richards (age 18) a newly-trained flagger struck from behind and killed by vehicle driven by Keith Dunford (age 44)
- Ben Diprose (Richards' fiancée) witnessed crash and interviewed by national media
- Dunford told police he was distracted looking for a dropped paper
- Dunford had three prior citations for minor traffic violations
- No evidence of alcohol/drug use
- Analysis showed 51-62 mph speed at time of impact
- Criminal justice process took more than 3 years

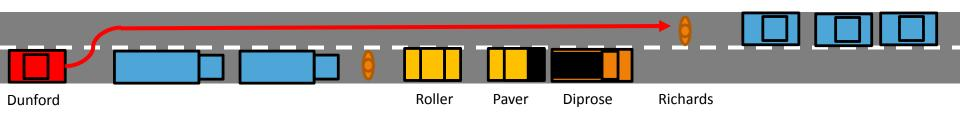




Ben Diprose & Ashley Richards



Keith Dunford



#### Case Example:

### **Possible Contributing Factors**

- Driver (Keith Dunford):
- Distraction
- Excessive speed
- Victim (Ashley Richards):
- Standing too close to open lane?
- Inexperience?

Roadway:

- Lowest statutory work zone speed limit in North America (35 mph). (Will drivers comply?)
- Lack of clarity about workers-present and workers-not-present speed limits



Ben Diprose & Ashley Richards



Keith Dunford

### Case Example:

#### Outcomes

#### **Criminal Justice**

 Dunford convicted of Dangerous Driving Causing Death and sentenced to two years imprisonment (currently under appeal), but acquitted of Criminal Negligence Causing Death.

#### Administrative & Legal

- Redesign of work zone approach signage
- Contractual changes to assure that 60 km/h (35 mph) speed limit signage is removed promptly when workforce leaves the site
- Increased use of rumble strips at flagger station approaches.
- Introduction of "gateway treatments" at work zone approaches
- Three-year pilot program for automated speed enforcement in work zones



Ben Diprose & Ashley Richards



Keith Dunford

#### Case Example: Human Impacts

- Keith Dunford: "I am truly, truly, truly sorry. I have a daughter about the same age and I can't imagine."
- Glen Willick (Richards' former manager at HJR Asphalt): "There are no winners. He could get 20 years and that's not going to bring Ashley back."
- Ben Diprose: "I am depressed and considered suicide... I drink myself to sleep every night."

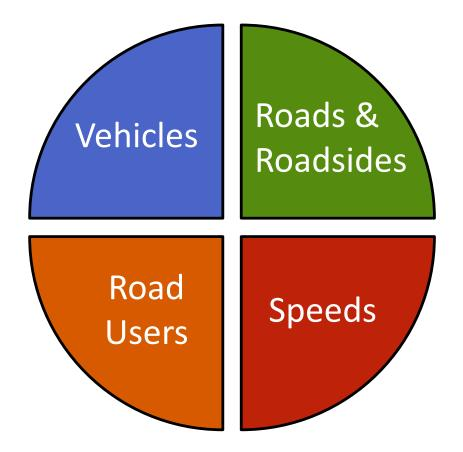


Ben Diprose & Ashley Richards



Keith Dunford

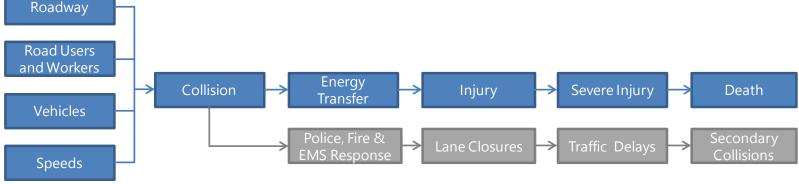
#### The Safe System Approach



### Making the Work Zone a "Safe System"

- Traffic crashes usually involve a chain of events: Mistakes – Mishaps – Behaviors
- Primary Goal: Break the chain before a mistake turns into a serious incident
- Fallback Goal: Reduce incident and injury severity





#### Trauma Chain for a Work Zone Fatality

Roads &

### 100 Years of Vehicle Safety Engineering



World's Best-Selling Automobile 1916



World's Best-Selling Automobile 2016

#### What safety features were standard in 1916? In 2016?

### Traditional Approach: The 3 (or more) E's

"Every road safety problem can be solved by applying the 3Es"

**Engineering • Education • Enforcement** Emergency Medical Services • Evaluation Example • Encouragement • Everyone

- Developed circa 1915 and promoted by auto industry
- Works best for issues that involve a relatively small number of agencies and stakeholders
- Can be difficult to apply to problems that cut across professional disciplines or agency boundaries


#### Example of Difficulties with 3Es Approach

# Single-vehicle run-off-the-road crashes involving fatigued drivers.

Engineering: Not isolated to specific locations, roadway reconstruction expensive

Enforcement: Unsuitable for targeted enforcement – can happen almost anywhere

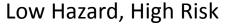
Education: Public outreach effectiveness limited



#### Hazard vs Risk

- In everyday speech we often use these two words interchangeably.
- In Safety Science, there is a distinction:
  - Hazard: A condition which could result in a casualty (injury or death)
  - Risk: The likelihood and consequences of a hazard







High Hazard, Low Risk

#### **Risk Matrix**

			Potential Consequences						
			L6	L5	14	L3	12		
			Minor injuries or discomfort. No medical treatment or measureable physical effects.	Injuries or illness requiring medical treatment. Temporary impairment.	Injuries or illness requiring hospital admission.	Injury or illness resulting in permanent impairment.	Fatality		
			Not Significant	Minor	Moderate	Major	Severe		
Likelihood	Expected to occur regularly under normal circumstances	Almost Certain	Medium	High	Very High	Very High	Very High		
	Expected to occur at some time	Likely	Medium	High	High	Very High	Very High		
	May occur at some time	Possible	Low	Medium	High	High	Very High		
	Not likely to occur in normal circumstances	Unlikely	Low	Low	Medium	Medium	High		
	Could happen, but probably never will	Rare	Low	Low	Low	Low	Medium		

#### Discussion: Managing WZ Hazards and Risk

- Have you experienced unexpected hazards in a work zone?
- What could have been done to mitigate the hazards or reduce risk?





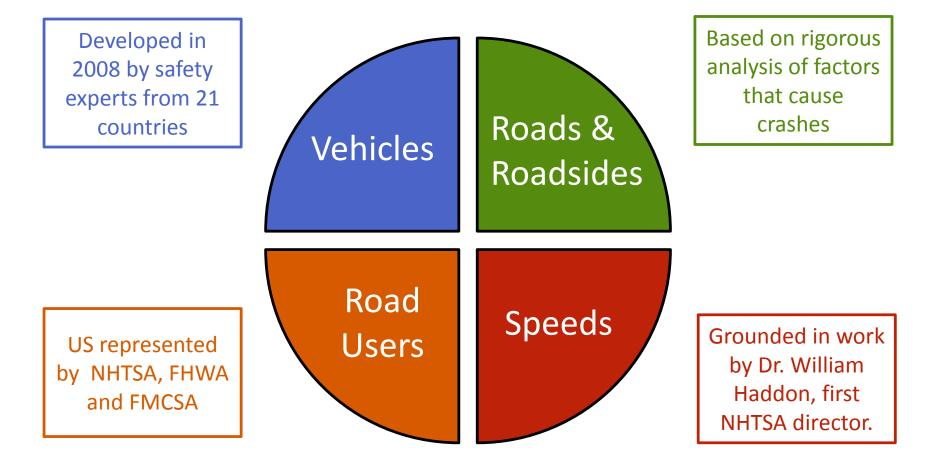
Partial Reduction of Risk



Substantial Reduction of Risk

Hazard

#### **Elements of a Safe System**



*If one element of the system fails, other elements help minimize the consequences of failure.* 

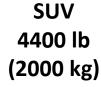
### Safe System Principles

Human bodies don't withstand crash forces well.



Like most aspects of highway design, work zone design is ultimately about managing the interaction between humans and the physics of moving vehicles.

#### Physics 101





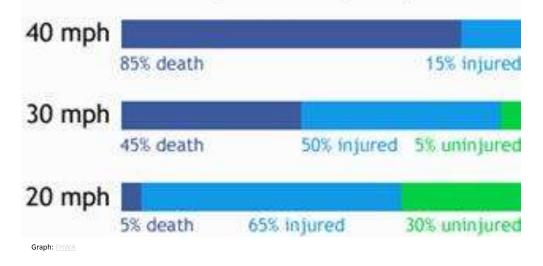
#### Kinetic Energy = $\frac{1}{2}mv^2$

At 20 mph (30 km/h):  $KE = 0.5 \times 2000 \times (30000/3600)^2 = 70 \text{ kJ}$ At 30 mph (50 km/h):  $KE = 0.5 \times 2000 \times (50000/3600)^2 = 190 \text{ kJ}$ At 60 mph (100 km/h):  $KE = 0.5 \times 2000 \times (100000/3600)^2 = 770 \text{ kJ}$ 

Doubling speed quadruples kinetic energy

## Pedestrian or Worker-On-Foot Struck by Car: Probability of Death

#### Pedestrian Injuries at Impact Speeds



### Safe System Principles

- Human bodies don't withstand crash forces well.
- Focus on preventing death and serious injury from crashes.
- Although some crashes involve an element of misbehavior, many are due to simple mistakes such as momentary inattention.

Drivers make mistakes.

Can we make our projects more forgiving of driver error?

## Non-Forgiving Roadside



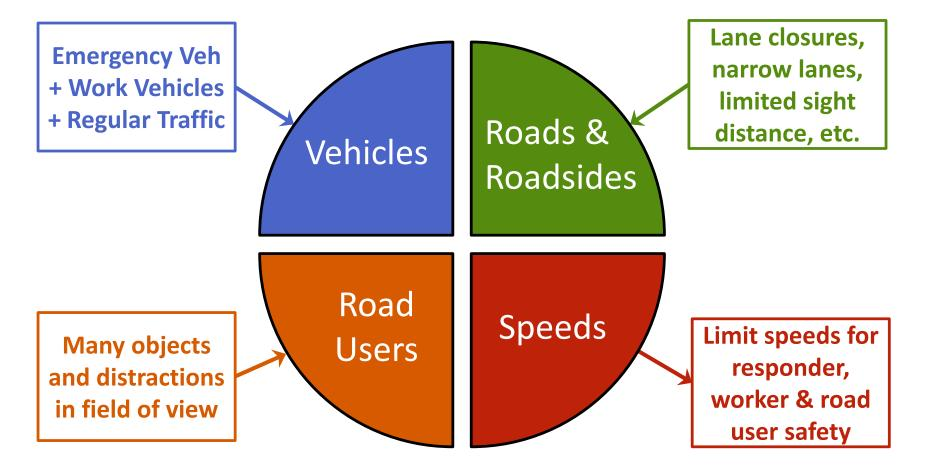
## **Evolution of Roadway Safety Engineering**



### Safe System Principles

- Human bodies don't withstand crash forces well.
- Focus on preventing death and serious injury from crashes.
- Many crashes are due to simple mistakes such as momentary inattention.
- Strengthen all parts of the system: roads and roadsides, speeds, vehicles, and users.
- System designers and system users must share responsibility for managing crash forces to a level that doesn't result in death or serious injury.

#### The Safe System in Work Zone Incidents



Weakened performance of some elements needs to be compensated to maintain overall safety.


## Safety Culture in Organizations

- 1. **Pathological:** The organization thwarts changes that improve safety, even when the need is obvious and the payoff is rapid.
- Reactive: Changes accepted only in response to a significant incident/threat.
- **3. Calculative:** Potential improvements considered systematically as part of cost control and risk management.
- 4. **Proactive:** Organization actively searches for ways to improve performance and reduce risks.
- 5. **Generative:** Safety is an integral part of everything the organization does.


# **Applying These Principles**

**Class Discussion** 

#### **Before Construction**



## **During Construction**



#### **Discussion Scenario**

- During construction, the merging area at a freeway exit ramp leading to a signalized intersection is shorter than usual.
- Driver 1, a 74 year old female (green vehicle) approaches the intersection and stops when the light is near the end of the amber (caution) phase.
- Driver 2, a 16 year old male (yellow vehicle) drives through the merge section and rapidly approaches the intersection.
- Driver 2 assumes that Driver 1 will go through the intersection and rear-ends Driver 1.
- The headrest in Driver 1's vehicle is poorly positioned; she suffers whiplash. Driver 2 suffers a knee injury.

#### Discuss the factors that contributed to this incident.

## **During Construction**



#### Matrix for Class Discussion

Vehicles	Road/Roadside
Road Users	Speed

### Matrix for Class Discussion

Vehicles	Road/Roadside
<ul> <li>Vehicle 1: Insufficient knee space during/after impact</li> <li>Vehicle 2: Inadequate headrest geometry or materials</li> </ul>	<ul> <li>Short transition from freeway to arterial geometrics</li> <li>Possible visual distractions due to temporary traffic control and/or work operations</li> <li>Signal clearance interval time possibly too short for one-lane operation</li> <li>Vehicle detection loop possibly too close to stop bar</li> </ul>
Road Users	Speed
<ul> <li>Driver 1 possibly indecisive</li> <li>Driver 2 not attentive and/or presumptuous about Driver 2 behavior</li> </ul>	<ul> <li>Driver 2's approach speed excessive</li> <li>Driver 2 probably acclimated to high- speed freeway driving</li> </ul>

## We're In This Together

All work zone partners have shared responsibility to prepare for potential work zone crashes by:



Arranging the work zone to minimize the chances of a crash



Making efforts to ensure that crash severity and crash consequences are minimized

